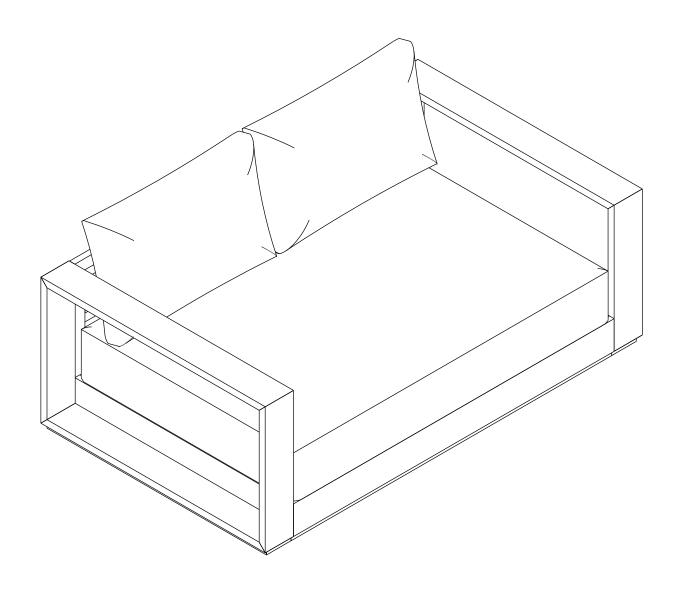
ASSEMBLY INSTRUCTIONS

EEI-6783

V0.09.12.23



Let's get started!





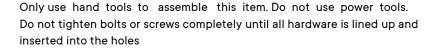
Read through all of the instructions before starting



Care instructions are listed in the last step of this manual



Make sure you have all parts and components before discarding any



Do not over-tighten screws and bolts to avoid stripping the hardware or cracking the item.

Assemble your item on a flat, carpeted area, with plenty of space to work. This will prevent damage and scratches to your floors or the item while you're assembling the product.

Keep all components and packaging out of reach of children or animals to avoid risk of choking or suffocation.



Approx. 30 minutes assembly time



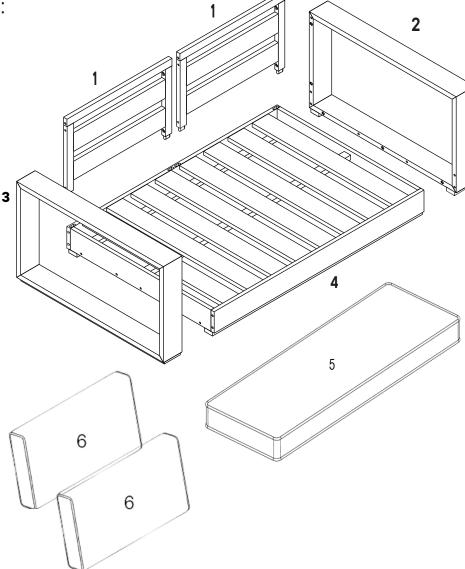
2 people recommended. for assembly

Furniture components and Cushion:

1	Back Frame	X2
2	Rightside	X1
3	Left side	x1
4	Seater	x1
5	Seater cushion	x1
6	Backrest cushion	X2

Provided hardware:

A	Bolts M8x80mm	x4
В	Bolts M8x50mm	хб
c 🏉	Dowel Ø12x45mm	x15
D ***	Screws Ø4x15mm	X4
E	Bolts M8x90mm	X2
F 🌘	Ecu and bolts M8x18mm	X2
G	Allen Keys	X2





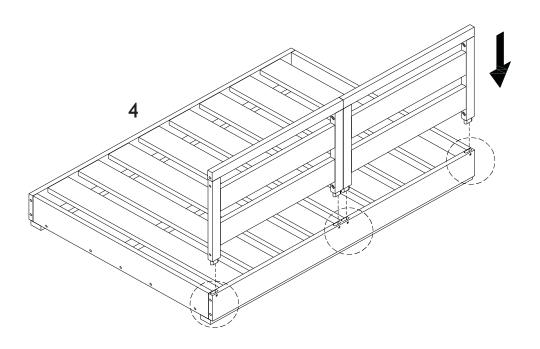
Missing parts or hardware? Need assistance?

Contact us before returning your item. We're here to help! 609.256.9000 • cs@modway.com

Step 1

COMPONENTS & HARDWARE Back Frame x2 Dowel Ø12x45mm χſ Bolts M8x90mm Ecu and bolts M8x18mm х2 Allen Keys x2

Step 2

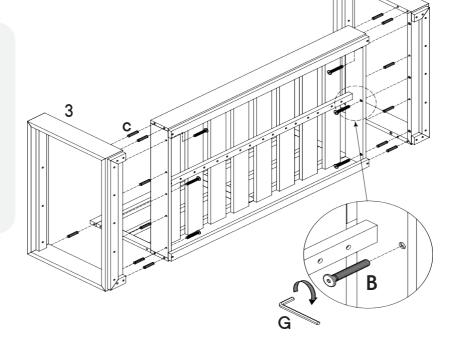


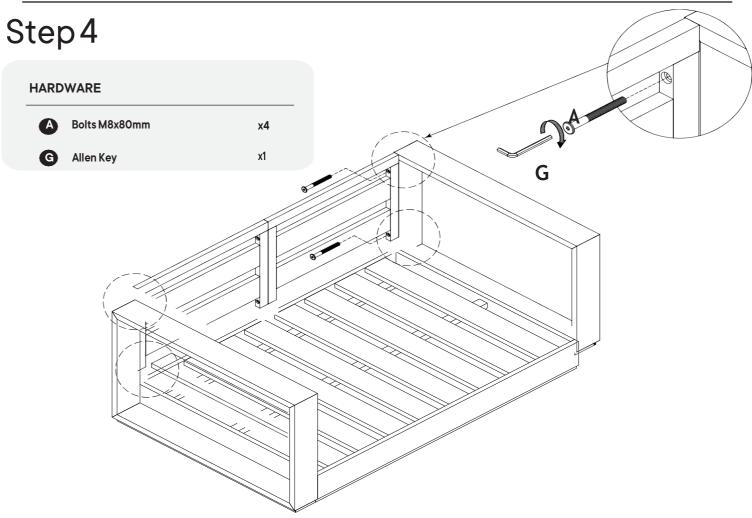
*modway

2

Step3

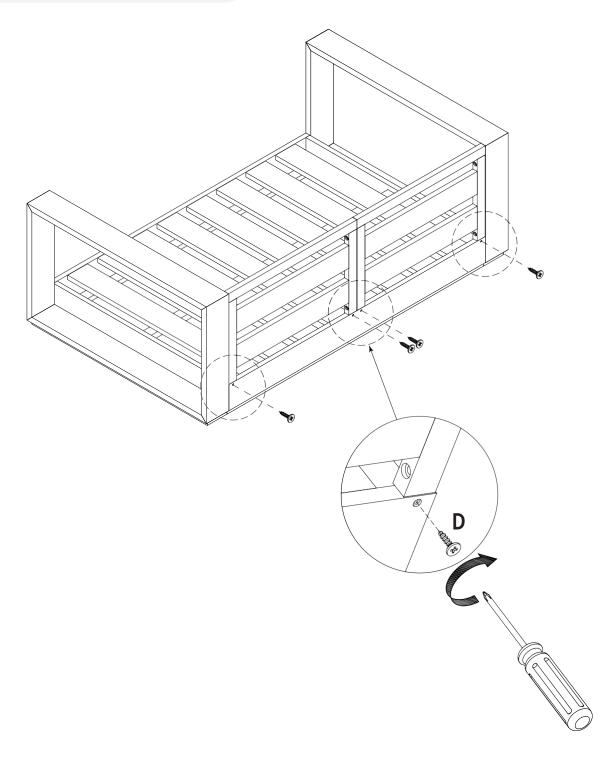
COMPONENTS & HARDWARE 2 Right Side x1 3 Leftside x1 B Bolts M8x50mm x6 C Dowel Ø12x45mm x14 G Allen Key x1





Step 5





Great job!

Your new 2 seater Sofa is complete.



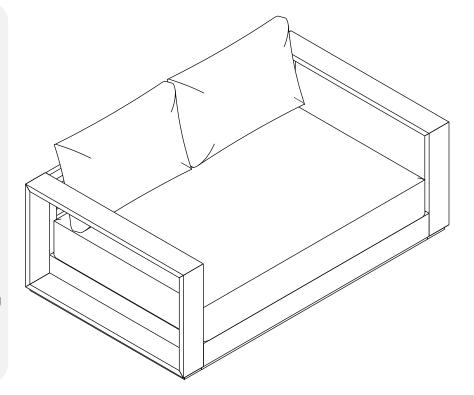
CARING FOR YOUR ITEM

Depending on use, it may be necessary to tighten the hardware from time to time, so please save the tools that have been provided.

Not contract grade.

Clean using a non-abrasive cloth and a mild cleaner.

Retain the rich wood color by occasionally sanding lightly and applying a teak cleaner and protectant. The oils nourish and help restore the original look.



CONNECTWITHUS! (6) (7)







Tag us @modway_furniture and #modway for a chance to be featured.