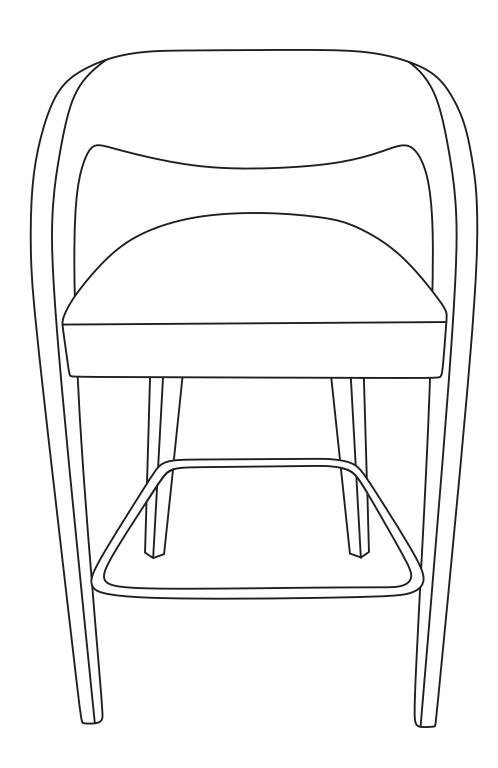

## **ASSEMBLY INSTRUCTIONS**

# EEI-6564/6565/6566/6567/6568/6569

V1.5.23.23



## Let's get started!





Read through all of the instructions before starting



Approx. 30 minutes assembly time



2 people recommended for assembly



Care instructions are listed in the last step of this manual



Make sure you have all parts and components before discarding any packing materials Only use hand tools to assemble this item. Do not use power tools. Do not tighten bolts or screws completely until all hardware is lined up and inserted into the holes.

Do not over-tighten screws and bolts to avoid stripping the hardware or cracking the item.

Assemble your item on a flat, carpeted area, with plenty of space to work. This will prevent damage and scratches to your floors or the item while you're assembling the product.

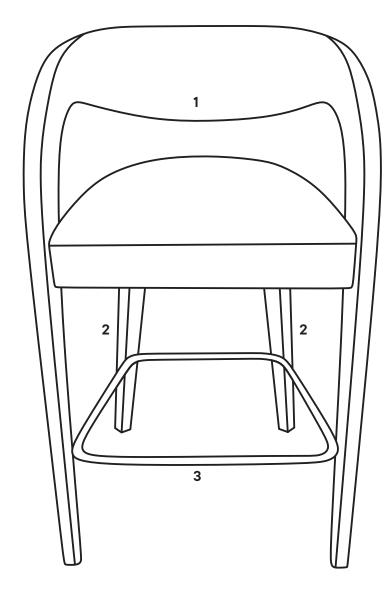
Keep all components and packaging out of reach of children or animals to avoid risk of choking or suffocation.

## Furniture components:

1	Stool Body	x1
2	Back Legs	x2
3	Metal Footrest	х1

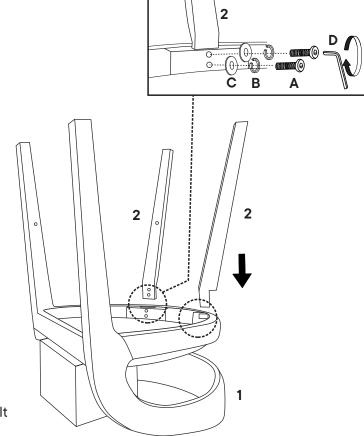
## Provided hardware:

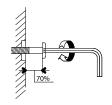
Α	(1)	Bolt M8 x 45mm	х4
В	@	Spring Washer M8	<b>x4</b>
С	0	Flat Washer M8	х4
D		Allen Wrench M8	x1
E	0	Bolt M4 x 25mm	х4
F		Allen Wrench M4	x1



# Step 1

1	Stool Body	x1
2	Back Legs	x2
HARI	OWARE	
A	Bolt M8 x 45mm	x4
_		
B	Spring Washer M8	x4
B •	Spring Washer M8 Flat Washer M8	x4 x4

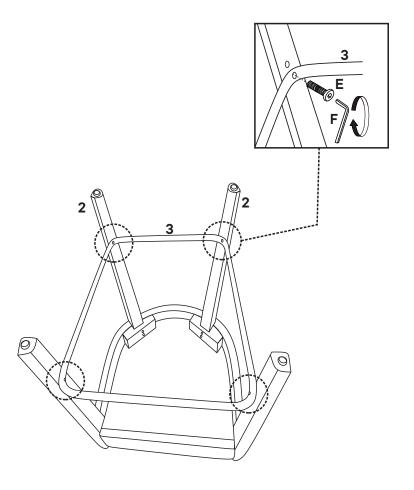




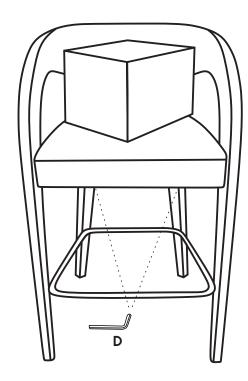
NOTE: Do not fully tighten the bolt

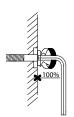
# Step 2

2	Back Legs	x2
3	Metal Footrest	x1
HARI	DWARE	
<b>3</b>	Bolt M4 x 25mm	x4



# Step 3





NOTE: To assist with leveling the stool, place a heavy object or have an adult sit on the Back Legs (2) to pressure the stool for leveling and fully tighten all bolts with Allen Wrench (D) to secure all legs.

## Great job!

Your stool is complete and ready to enjoy.

### CARING FOR YOUR ITEM

Indoor use only.

Not contract grade.

Clean using a non-abrasive cloth and a mild cleaner.

Never use harsh chemicals, as they could damage the finish or integrity of the item.

## CONNECT WITH US! (6) (f) (9)







Tag us @modway\_furniture and #modway for a chance to be featured.

