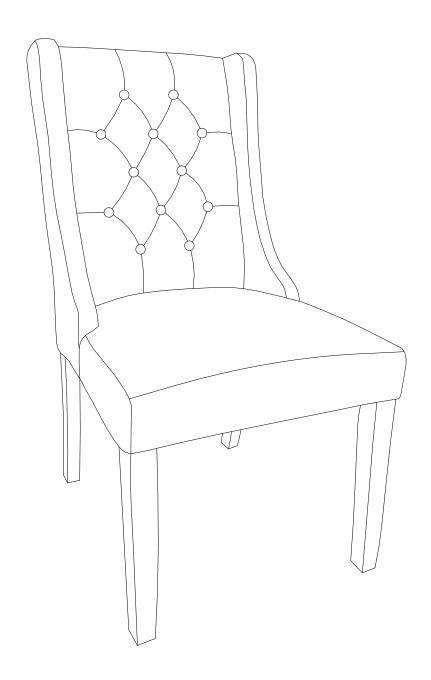
### **ASSEMBLY INSTRUCTIONS**

# EEI-2234/2235

V1.09.28.21



### Let's get started!

### \*modway



Read through all of the instructions before starting

Approx. 30 minutes

assembly time



Care instructions are listed in the last step of this manual



Make sure you have all parts and components before discarding any packing materials **Only use hand tools to assemble this item**. Do not use power tools. Do not tighten bolts or screws completely until all hardware is lined up and inserted into the holes.

Do not over-tighten screws and bolts to avoid stripping the hardware or cracking the item.

Assemble your item on a flat, carpeted area, with plenty of space to work. This will prevent damage and scratches to your floors or the item while you're assembling the product.

Keep all components and packaging out of reach of children or animals to avoid risk of choking or suffocation.



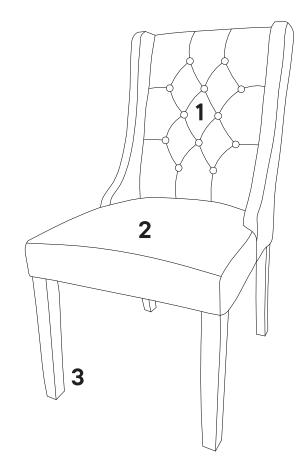
2 people recommended for assembly

### Furniture components:

1	Chair Back	x1
2	Chair Seat & Frame	x1
3	Front Legs	x2

#### Provided hardware:

Α	9mmm	Bolt M8x50mm	х8
В		Spring Washer M8	х8
С		Flat Washer M8	х8
D		Allen Key	x1





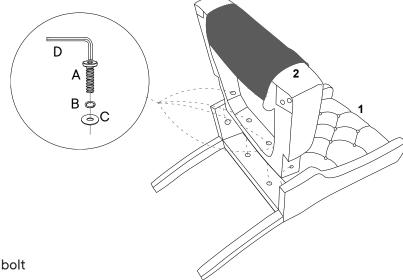
Missing parts or hardware? Need assistance?

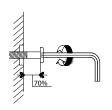
Contact us before returning your item. We're here to help!

609.256.9000 • cs@modway.com

# Step 1

HARI	OWARE	
A	Bolt M8x50mm	x4
B	Spring Washer M8	x4
0	Flat Washer M8	x4
D	Allen Key	x1
ЮМ	PONENTS	
0	Chair Back	x1
2	Chair Seat & Frame	x1

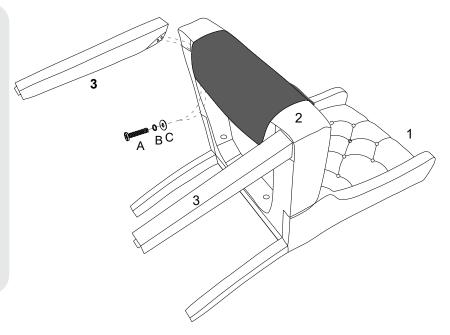


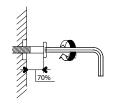


NOTE: Do not fully tighten the bolt

# Step 2

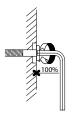
x4
x4
x4
x1
x1
x2



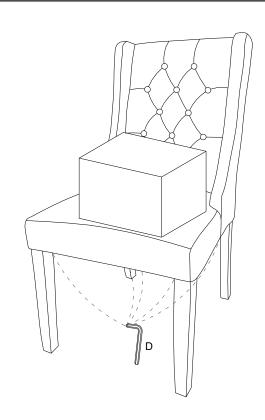


**NOTE**: Do not fully tighten the bolt

# Step 3



NOTE: To assist with leveling the chair, place a heavy object or have an adult sit on the Chair Seat (1) to pressure the chair for leveling and fully tighten all bolts with Allen Key (D) to secure all legs.



# Great job!

Your chair is complete and ready to enjoy.



#### CARING FOR YOUR ITEM

Indoor use only.

Not contract grade.

Spot clean using a non-abrasive cloth and a mild cleaner.

Never use harsh chemicals, as they could damage the finish or integrity of the item.

### 







Tag us @modway\_furniture and #modway for a chance to be featured.

